# Implications of scarcer resources for 90:90:90

Gloria Maimela

Southern African HIV Clinicians Society October, 25, 2018



#### The big picture



#### South Africa (2017)

7.2m people living with HIV

18.8% adult HIV prevalence (ages 15-49)

270,000 new HIV infections

110,000 AIDS-related deaths

61% adults on antiretroviral treatment\*

58% children on antiretroviral treatment\*

\*All adults/children living with HIV


Source: UNAIDS Data 2018



Source: Olorunfemi, Int Journal of Cancer 2018

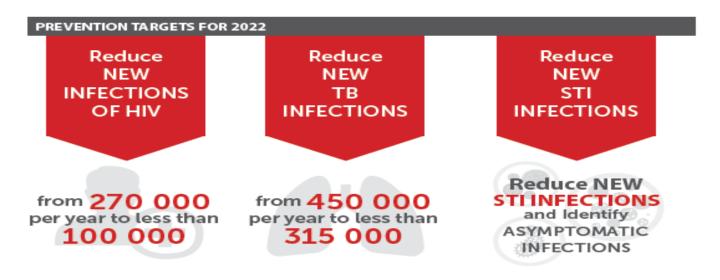
#### The South African good story

- Biggest HIV treatment programme in the world.
- Largely funded from own resources –
   13% from external sources
- World class progressive policies
- Great strides in tackling the HIV epidemic in recent years
- New HIV infections overall have fallen by half in the last decade
- HIV prevention initiatives have had a significant impact on PMTCT rates



WITS RHI

#### Ambitious targets



#### **HIV TREATMENT TARGETS FOR 2022**



90% Softhose on ART have a suppressed viral load

#### **TB TREATMENT TARGETS FOR 2022**

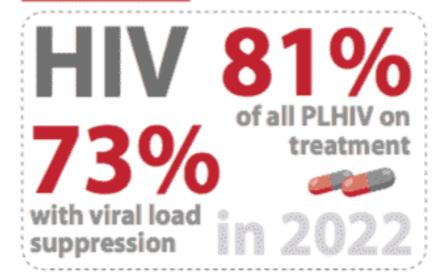





TREATMENT SUCCESSFUL
Drugsusceptible
Drug-resistant
Decrease TB mortality by 30%

SA National Strategic Plan on HIV, TB and STIs 2017-2022 (2017)

#### More targets





## **STIS** Identify and treat people with asymptomatic STIs





- > 90-90-90 target is 6,100,000 on ART
- > 95-95-95 target is 6,750,000 on ART

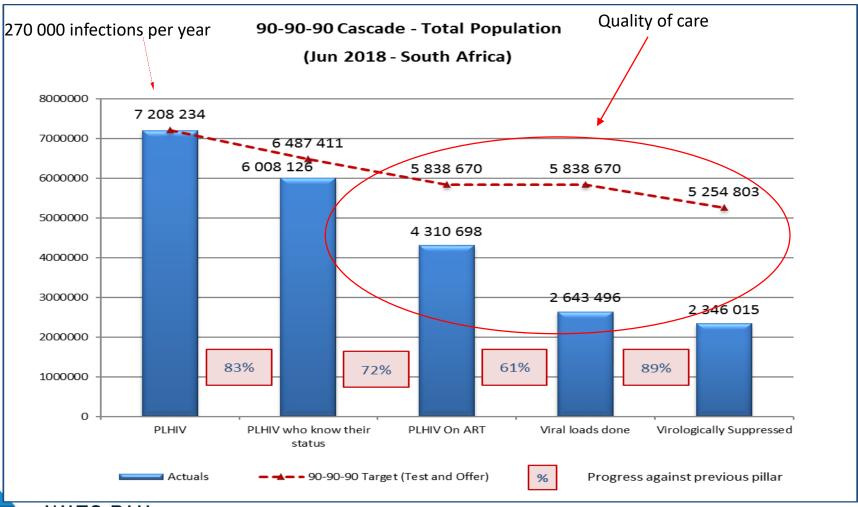
#### Thuma Mina

"This year, we will take the next critical steps to eliminate HIV from our midst. By scaling up our testing and treating campaign, we will initiate an additional two million people on antiretroviral treatment by December 2020."

President Cyril Ramaphosa, State of the Nation Address, February 16, 2018



#### Where are now?

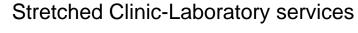


WITS RHI

Source: SA National Department of Health 2018

### Diminishing resources

Antiretroviral Drugs: Demand > Supply with additional 2 million people on ART by 2020











Human Resources for Health: Supply < Demand

#### Human Resources for Health status in SA

Row Labels	Sum of Variance Available Operational Manager/ Facility Manager	Sum of Variance Available Professional Nurse /CNP	Sum of Variance Available Medical Practitioner	Sum of Variance Available Enrolled Nurses	Available Pharmacy	Variance Available	Sum of Variance Available Lay Counsellor
ec Eastern Cape							
Province	-174,40	-213,17	142,66	2429,19	633,91	35 <i>,</i> 55	-290,09
fs Free State Province	-64,35	11,75	32,87	638,56	99,88	-0,71	195,88
gp Gauteng Province	-12,80	-2,33	93,30	3148,68	889,34	35,87	492,34
kz KwaZulu-Natal	·	·	·	·	·	·	ŕ
Province	-118,64	90,86	91,40	2990,25	1110,93	55,05	565,93
lp Limpopo Province	-29,40	-255,16	63,03	958,72	390,92	20,00	114,92
mp Mpumalanga	102.04	74.00	F.C. 74	4260.25	440.20	24.20	50.50
Province	-102,94	-74,00	56,71	1268,25	410,30	21,28	58,50
nw North West Province	-52,81	-101,96	16,06	1067,57	312,02	7,35	-169,98
wc Western Cape							
Province	0,00	327,15	40,89	572,51	163,57	8,18	163,57
Grand Total	-555,33	-216,87	536,92	13073,74	4010,87	182,55	1131,07

University of the Witwatersrand
WITS RHI

Positive number denotes shortage

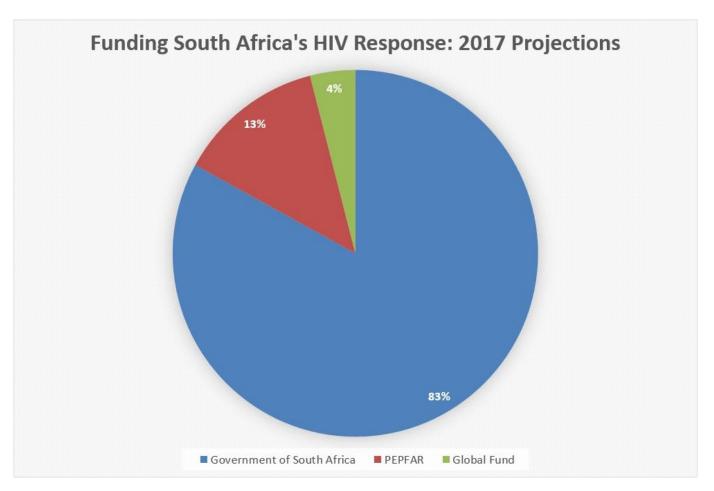
Source: WISN Staff Partial Profile 2016-2017

#### Threats to the epidemic

- Staff: Patient ratios too high
- High staff turnover
- Community Health Workers:
  - Underutilised
  - Not adequately trained
  - Supervision
  - Stipend debates
- Nameless and faceless system: patients getting 'lost'



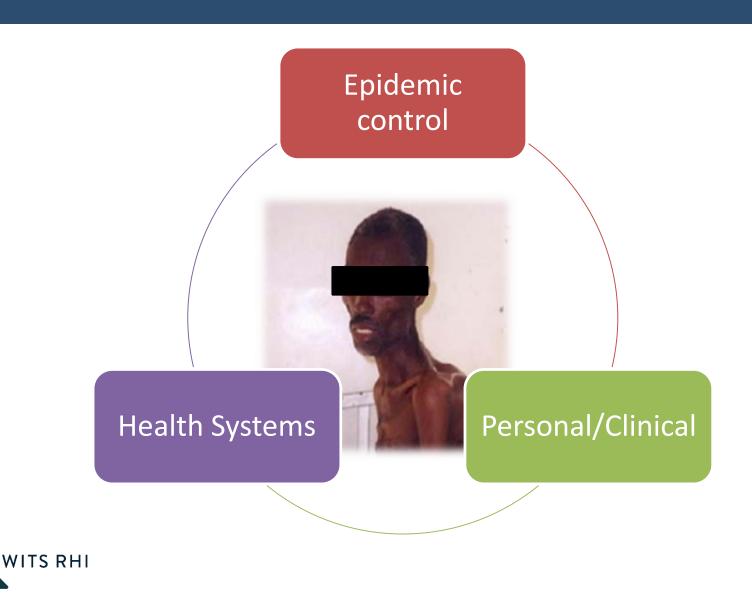
### Is external funding sustainable?





Source: the global fund.org

# Implications: Lest we forget where we come from



### We have to work together

Community and Faith Based

Organisations



SA Government and the Department of Health

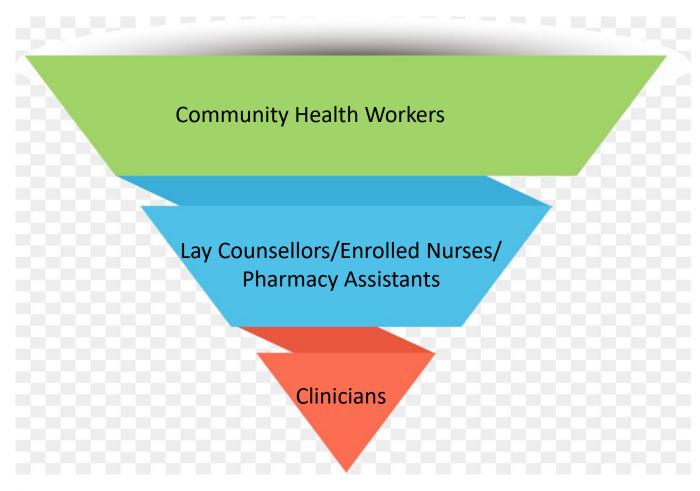
**Civil Society** 

Non Profit Organisations



Academia

#### Turning the pyramid of care upside down





#### Investment case for CHWs



- If the number of CHWs increased to 96 000 and each were paid a stipend of R2500/m, and training costs, equipment and supervision were included this would amount to 15% of the current public sector PHC expenditure.
- Over 10 years this would lead to cost savings owing to deaths averted, and would contribute to economic growth due to employment of women as CHWs.

 Daviaud E, Besada D, Budlender D, Sanders D, Kerber K. Saving lives, saving costs: Investment case for community health care workers in SA, Cape Town: South African Medical Research Council, 2018

#### Can we afford to take our foot off the pedal?

#### **Debate**



### Thank you



### Acknowledgements







Prof Francois Venter Dr Jenny Nash

